IBC Tote Lifting Beam

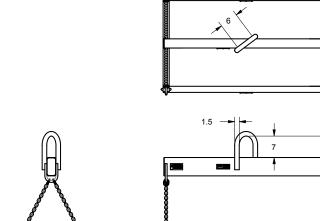


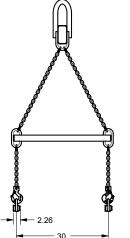
- Manufactured to exceed all ASME B30.20 and OSHA regulations.
- · Painted safety yellow for increased visibility.
- **ALL** Lifting Beams proof loaded and shipped with certification
- Durable construction ideally suited to jobsite or warehouse use.
- Made in U.S.A.

- · Custom designs available call for engineering.
- ALL lifting equipment individually proof <u>loaded per OSHA requirements.</u>

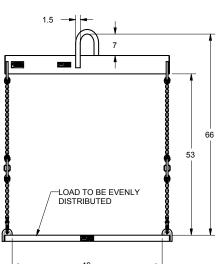


Prop 65 – See Page 112





SOLD WITH CHAIN SLING AS SHOWN





Lifts 330 or 275 GAL IBC Tanks Weight = 210 LBS

Part Number	Working Load Limit	Weight
23070	5,000	210